MONTHLY INVESTMENT REPORT (unaudited) PURPOSE OF REPORT


- State compliance with state law, HCDE policy and investment strategy.
 Texas Government Code, Section 2256, Public Funds Investment Act; and HCDE CDA (LEGAL) and CDA (LOCAL), Other Revenues: Investments
- Describe investment position at report date.
 Schedule 2 HCDE Portfolio by Investment Type Schedule 8 – PFC Portfolio by Investment Type
- State account or fund for each investment asset.
 Schedule 5 HCDE Investment Earnings Reports
 Schedule 12 PFC Investment Earnings Reports
- State book and market value for each investment asset at beginning and end of the period [quarter].
 Schedule 7 HCDE Inventory Report Schedule 10 – PFC Inventory Report
- Present a summary statement for each pooled fund group, including beginning market value; additions and changes to market value during the period [quarter]; and ending market value.

Schedule 7 – HCDE Inventory Report Schedule 10 – PFC Inventory Report

MONTHLY INVESTMENT REPORT (unaudited) INVESTMENTS BY FUND BY TYPE AT July 31, 2013

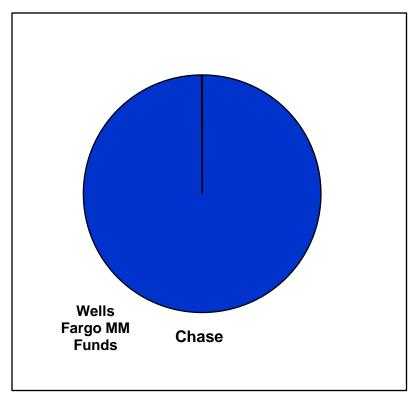
INVESTMENT TYPE	(a) GENERAL FUND	(b) RETIREMENT LEAVE FUND	(c) AGENCY FUNDS	(d) TOTAL HCDE (a) + (b) + (c)	(e) PUBLIC FACILITY CORP	(f) TOTAL FUNDS (d) + (e)
Lone Star						
Investment Pool	501,915	-	-	501,915	-	501,915
TexPool						
Investment Pool	2,527,776	865,884	-	3,393,660	-	3,393,660
TexSTAR						
Investment Pool	15,861,382	-	-	15,861,382	-	15,861,382
Bank-Cash	4,758,551	_	29,075	4,787,626	1,432,462	6,220,088
Totals:	23,649,624	865,884	29,075	24,544,584	1,432,462	25,977,046

MONTHLY INVESTMENT REPORT (unaudited) HCDE Portfolio by Investment Type at July 31, 2013 \$24,544,584



HCDE					
INVESTMENT TYPE	AMT INVESTED	% OF TOTAL			
Bank Money Market Fund Sweep	\$4,787,626	20%			
Investment Pools	\$19,756,958	80%			

MONTHLY INVESTMENT REPORT (unaudited) HCDE Portfolio by Investment Type at July 31, 2013 \$1,432,462



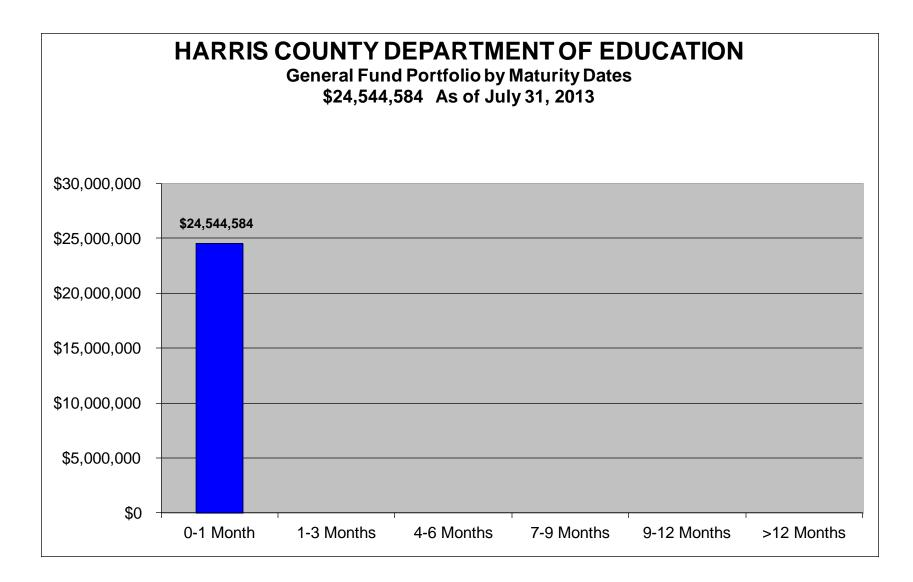
HCDE PFC				
INVESTMENT TYPE AMT % OF TOTAL INVESTED				
Bank Money Market Fund Sweep	\$1,432,462	100%		

MONTHLY INVESTMENT REPORT (unaudited) Investment Portfolio Comparison

July 31, 2012 vs. July 31, 2013

	2012	2013	\$ INCR(DECR)	% INCR(DECR)
HCDE:				
Lone Star Inv. Pool	501,363	501,915	\$552	0%
TexSTAR Inv. Pool	14,712,939	15,861,382	\$1,148,443	8%
TexPool Inv. Pool	3,389,863	3,393,660	\$3,797	0%
Bank – Sweep & Checking	4,064,170	4,787,626	\$723,456	18%
Totals:	\$22,668,335	\$24,544,584	\$1,876,248	8%
HCDE PUBLIC FACILITY CORPORATION:	1,048,575	1,432,462	\$383,887	17%
Totals:	\$ 23,716,910	\$ 25,977,046	\$2,260,135	25%

MONTHLY INVESTMENT REPORT (unaudited)



MONTHLY INVESTMENT REPORT (unaudited) Investment Portfolio at July 31, 2013

HCDE: Book Value	\$24,544,584
Market Value	\$24,544,584
Unrealized Gain/(Loss) *	(\$0)
 Fiscal Year-to-Date Earnings, HCDE Funds: 	\$23,296
HCDE PFC: Book Value	\$1,432,462
Market Value	\$1,432,462
Unrealized Gain/(Loss) *	(\$0)
 Fiscal Year-to-Date Earnings, HCDE PFC Funds: 	\$17

* The loss will not be realized if HCDE holds investments until maturity.

MONTHLY INVESTMENT REPORT (unaudited) Summary Report at July 31, 2013

Beginning Book Value	\$26,047,342
Beginning Market Value	\$26,047,342
Beginning Weighted Average to	
Maturity	1 Day
Ending Book Value	\$24,544,584
Ending Market Value	\$24,544,584
Earnings for Period	\$1,206
Change in Book Value	(\$1,502,759)
Change in Market Value	(\$1,502,759)
Ending Weighted Average to Maturity	1 Day
Period Average Yield	0.05%
Period Average Benchmark **	
	0.030%

MONTHLY INVESTMENT REPORT (unaudited) Investment Interest Rates and Yields Earned FY2011-12 Compared to FY2012-13

	BANK %		BANK %		INV PO	OOLS % U S AGENCII		NCIES %	COMM PAPER %	
	FY12	FY13	FY12	FY13	FY12	FY13	FY12	FY13		
SEP	-	-	.0811	.0917	-	-	-	-		
OCT	-	-	.1012	.1018	-	-	-	-		
NOV	-	-	.0913	.0918	-	-	-	-		
DEC	-	-	.0510	.1016	-	-	-	-		
JAN	-	-	.1015	.0810	-	-	-	-		
FEB	-	-	.0912	.0810	-	-	-	-		
MAR	-	-	.1012	.1012	-	-	-	-		
APR	-	-	.0913	.1011	-	-	-	-		
MAY	-	-	.1014	.0610	-	-	-	-		
JUN	-	-	.1016	.0610	-	-	-	-		
JUL	-	-	.1013	.0510	-	-	-	-		
AUG	-	-	.1015	-	-	-	-	-		

MONTHLY INVESTMENT REPORT (unaudited)

Q & A

I certify that the foregoing information is true and accurate to the best of my knowledge./s/ Jesus Amezcua, Assistant Superintendent/s/ Rosa Maria Torres, Chief Accounting Officer/s/ Teresa Coronado, Budget Analyst/s/ John Weber, A&R Compliance Officer

